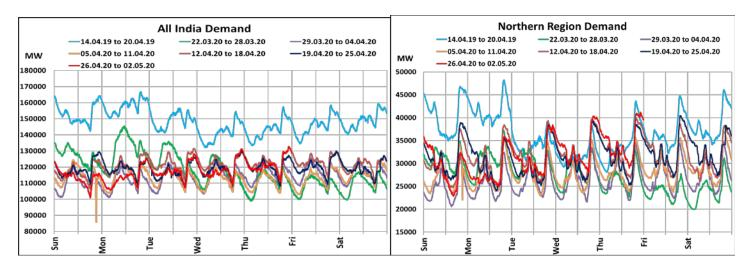
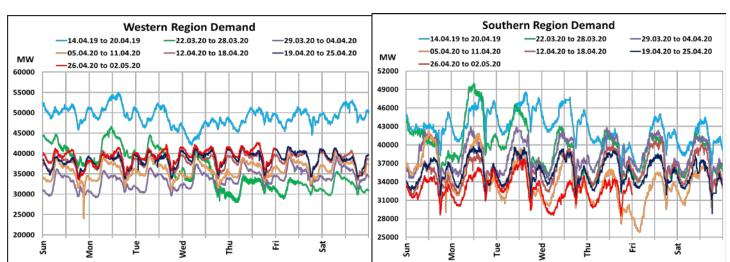
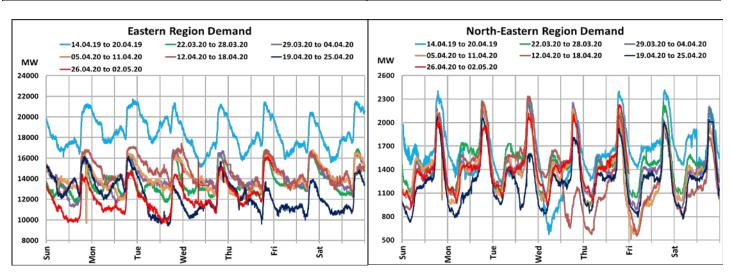


All-India and Region-wise Weekly Demand Patterns during **Management of COVID -19**







Date	Energy Consumption (GWh)					
	Northern Region	Western Region	Southern Region	Eastern Region	North-Eastern Region	All India
24-Apr-20	793	973	845	276	30	2917
25-Apr-20	798	953	833	280	31	2896
26-Apr-20	709	943	782	275	33	2742
27-Apr-20	684	944	792	285	35	2740
28-Apr-20	751	968	804	276	35	2834
29-Apr-20	810	978	749	290	34	2861
30-Apr-20	839	982	783	314	36	2955

22 March 2020: Janta Curfew

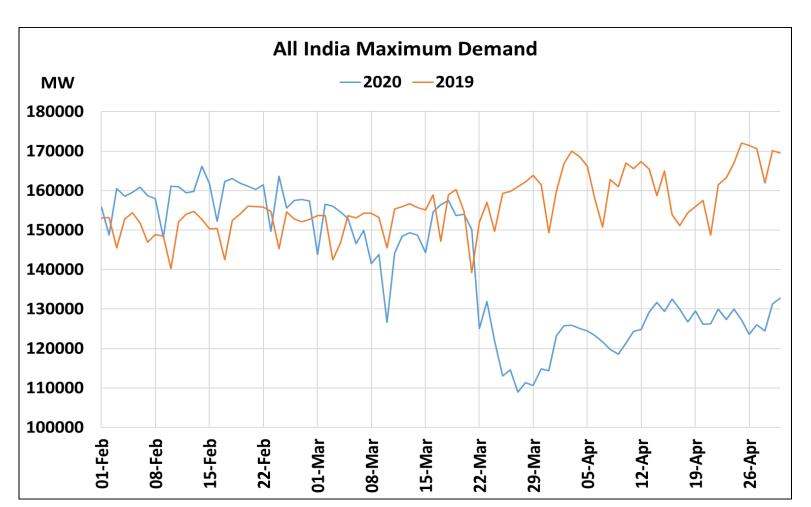
25 March – 14 April 2020: All-India containment measures vide MHA order no. 40-3/2020-DM-I(A)

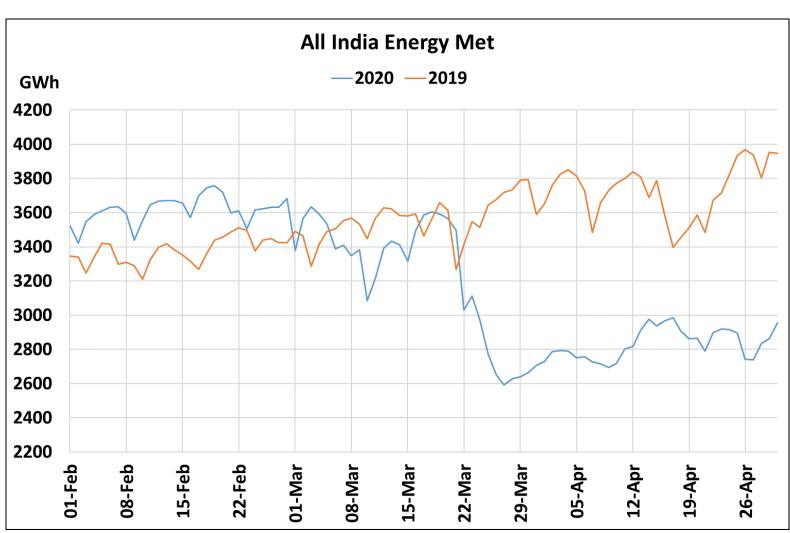
5 April 2020: Lighting switch off event at 21:00 hrs for 9 minutes

14 April – 3 May 2020: Extension of all-India containment measures posoco.in/covid-19



All-India Maximum Demand and Energy Met during Management of COVID -19 in comparison to 2019





22 March 2020: Janta Curfew

25 March – 14 April 2020: All-India containment measures vide MHA order no. 40-3/2020-DM-I(A) 5 April 2020: Lighting switch off event at 21:00 hrs for 9 minutes

14 April – 3 May 2020: Extension of all-India containment measures



All-India and Region-wise Continuous Demand Patterns during Management of COVID -19

