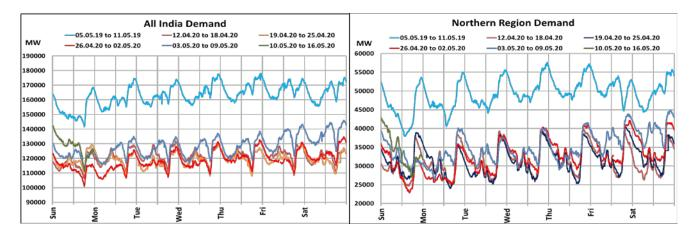
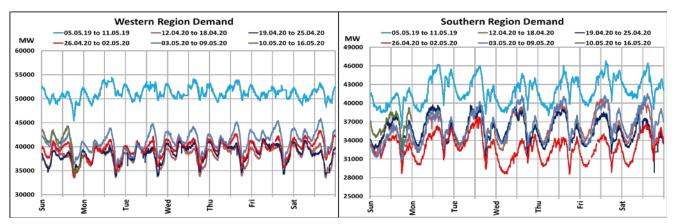
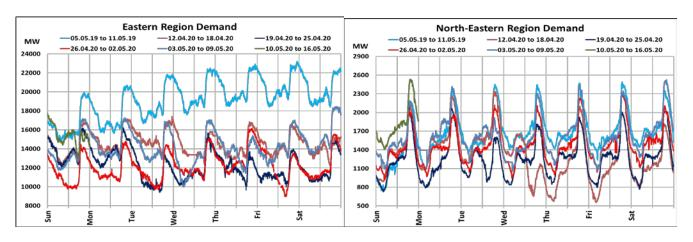


All-India and Region-wise Weekly Demand Patterns during Management of COVID -19







| Date | Energy Consumption (GWh) | | | | | |
|-----------|--------------------------|-------------------|--------------------|-------------------|-------------------------|-----------|
| | Northern Region | Western Region | Southern Region | Eastern Region | North-Eastern Region | All India |
| 04-May-20 | 784 | 986 | 852 | 346 | 40 | 3007 |
| 05-May-20 | 808 | 987 | 872 | 344 | 38 | 3050 |
| 06-May-20 | 817 | 1009 | 877 | 310 | 37 | 3049 |
| 07-May-20 | 823 | 1007 | 877 | 326 | 36 | 3068 |
| 08-May-20 | 915 | 1022 | 886 | 331 | 38 | 3193 |
| 09-May-20 | 956 | 1024 | 903 | 362 | 42 | 3287 |
| 10-May-20 | 815 | 981 | 873 | 359 | 44 | 3071 |

22 March 2020: Janta Curfew

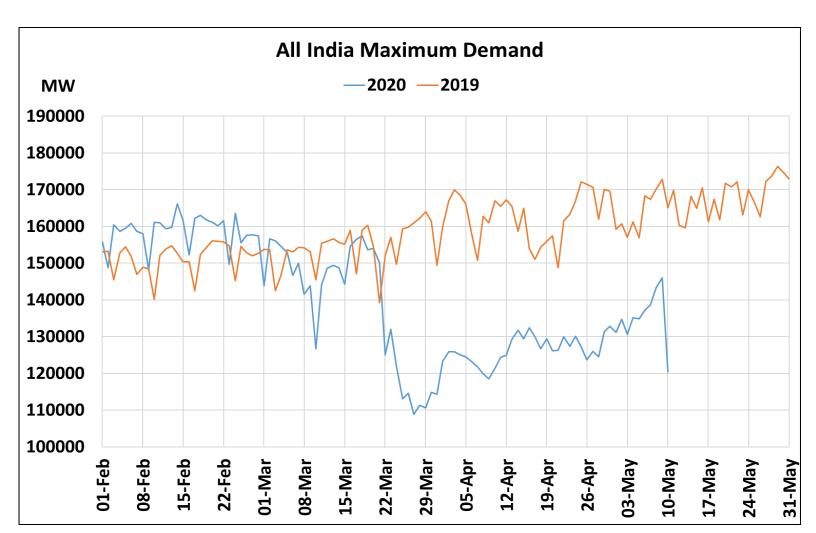
25 March – 14 April 2020: All-India containment measures vide MHA order no. 40-3/2020-DM-I(A)

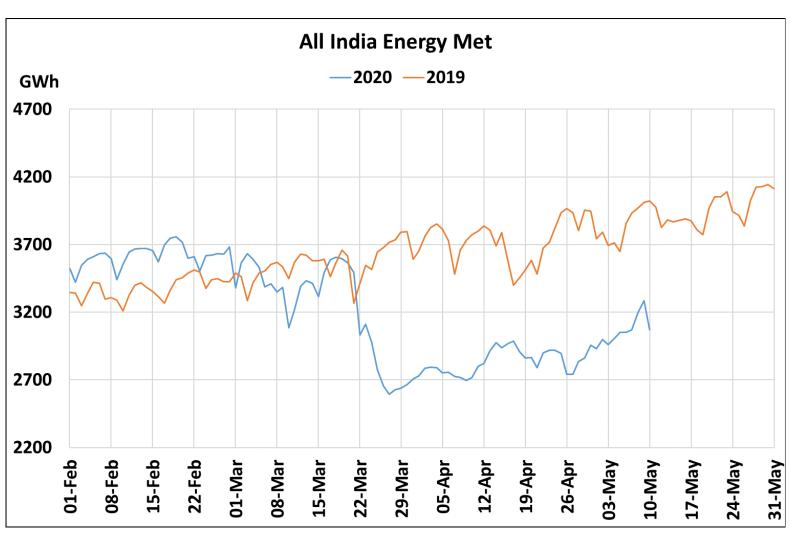
5 April 2020: Lighting switch off event at 21:00 hrs for 9 minutes

14 April – 3 May 2020: Extension of all-India containment measures



All-India Maximum Demand and Energy Met during Management of COVID -19 in comparison to 2019





22 March 2020: Janta Curfew

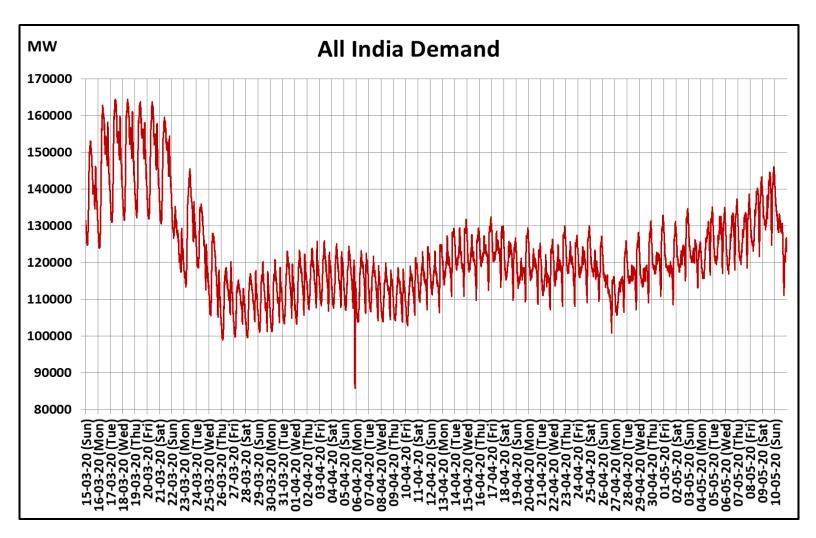
25 March – 14 April 2020: All-India containment measures vide MHA order no. 40-3/2020-DM-I(A)

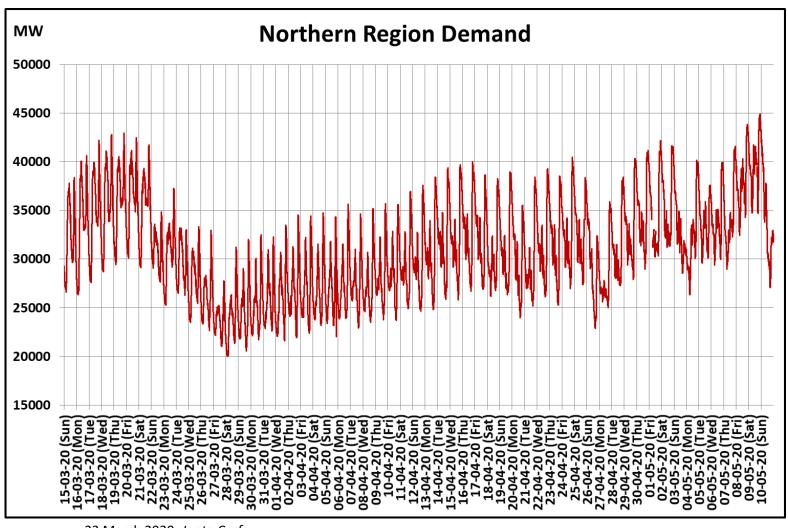
5 April 2020: Lighting switch off event at 21:00 hrs for 9 minutes

14 April – 3 May 2020: Extension of all-India containment measures



All-India and Region-wise Continuous Demand Patterns during Management of COVID -19





22 March 2020: Janta Curfew

25 March – 14 April 2020: All-India containment measures vide MHA order no. 40-3/2020-DM-I(A)

5 April 2020: Lighting switch off event at 21:00 hrs for 9 minutes

14 April – 3 May 2020: Extension of all-India containment measures

