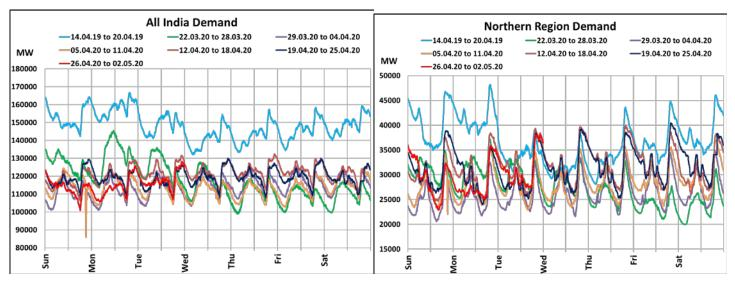
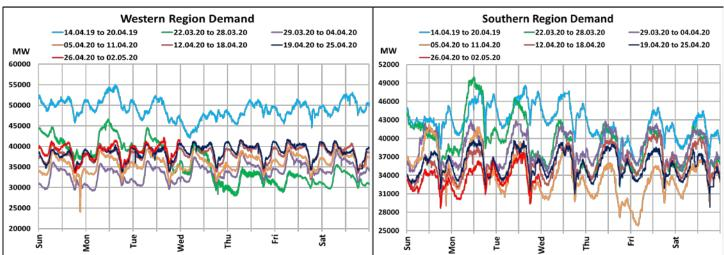
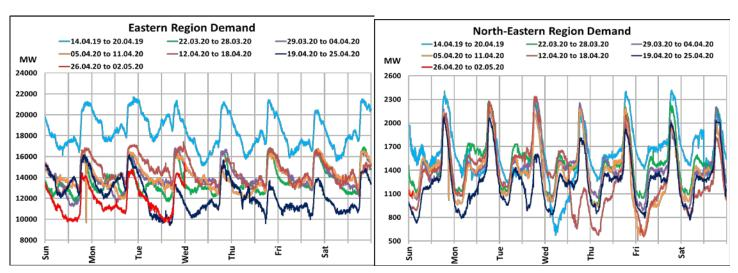


All-India and Region-wise Weekly Demand Patterns during Management of COVID -19







Date	Energy Consumption (GWh)					
	Northern Region	Western Region	Southern Region	Eastern Region	North-Eastern Region	All India
22-Apr-20	770	962	857	283	29	2900
23-Apr-20	772	967	859	292	31	2919
24-Apr-20	793	973	845	276	30	2917
25-Apr-20	798	953	833	280	31	2896
26-Apr-20	709	943	782	275	33	2742
27-Apr-20	684	944	792	285	35	2740
28-Apr-20	751	968	804	276	35	2834

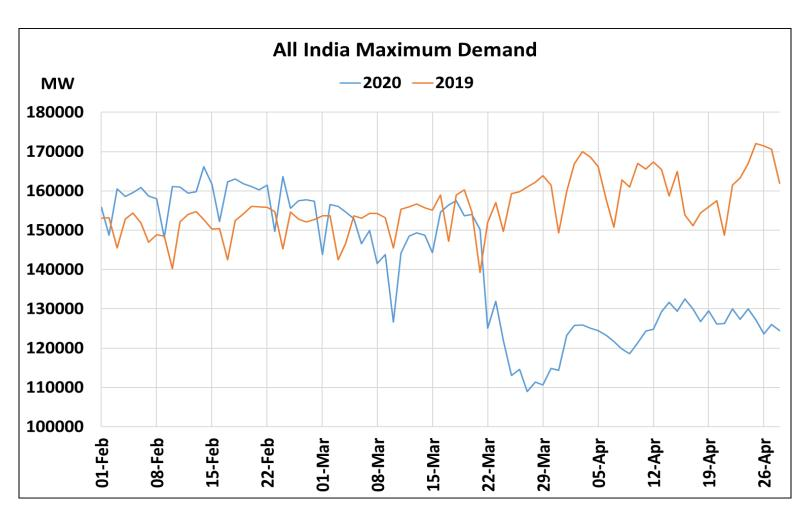
22 March 2020: Janta Curfew

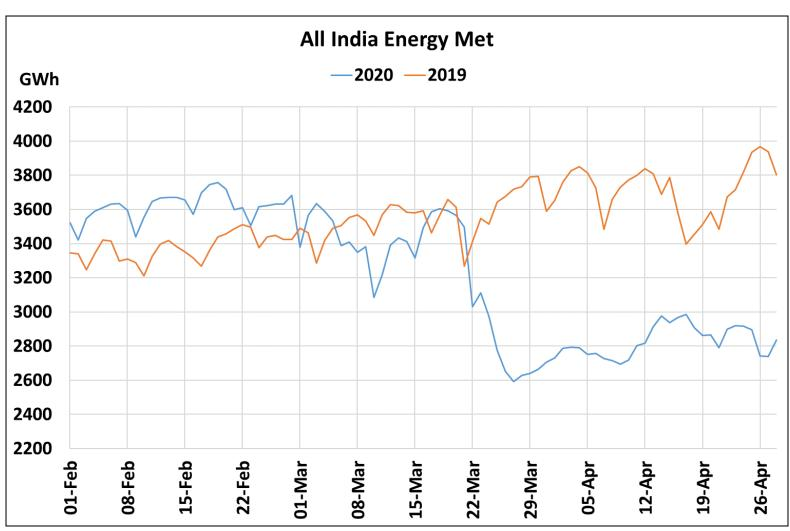
25 March – 14 April 2020: All-India containment measures vide MHA order no. 40-3/2020-DM-I(A)

5 April 2020: Lighting switch off event at 21:00 hrs for 9 minutes



All-India Maximum Demand and Energy Met during Management of COVID -19 in comparison to 2019



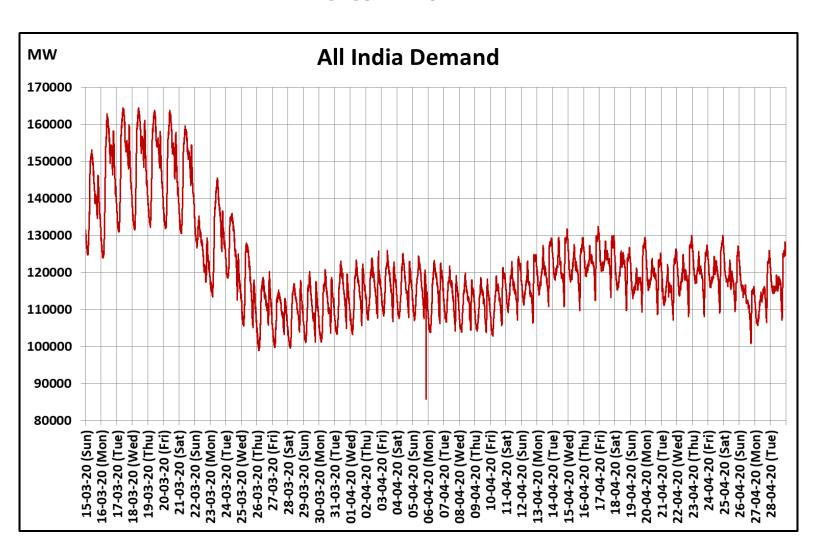


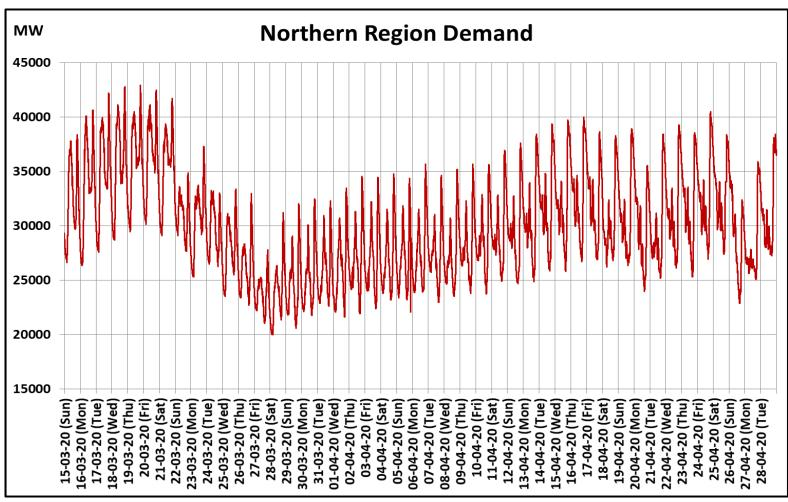
22 March 2020: Janta Curfew

25 March – 14 April 2020: All-India containment measures vide MHA order no. 40-3/2020-DM-I(A) 5 April 2020: Lighting switch off event at 21:00 hrs for 9 minutes



All-India and Region-wise Continuous Demand Patterns during Management of COVID -19

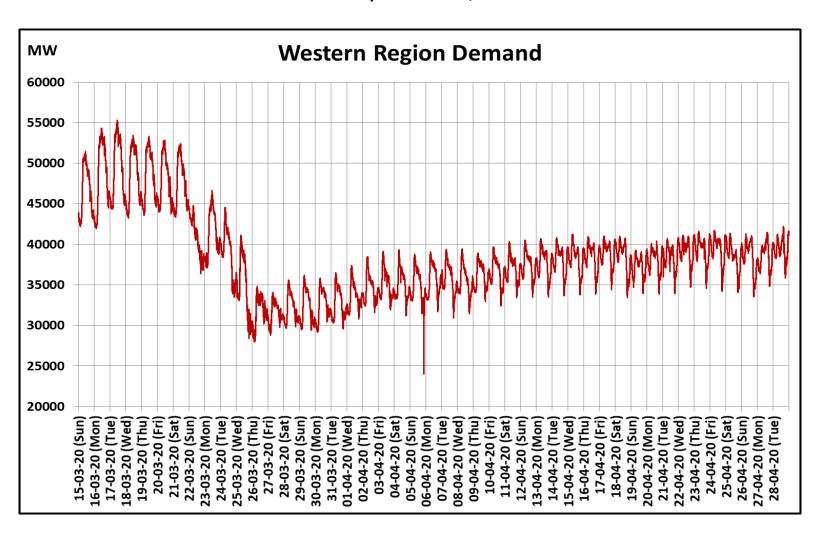


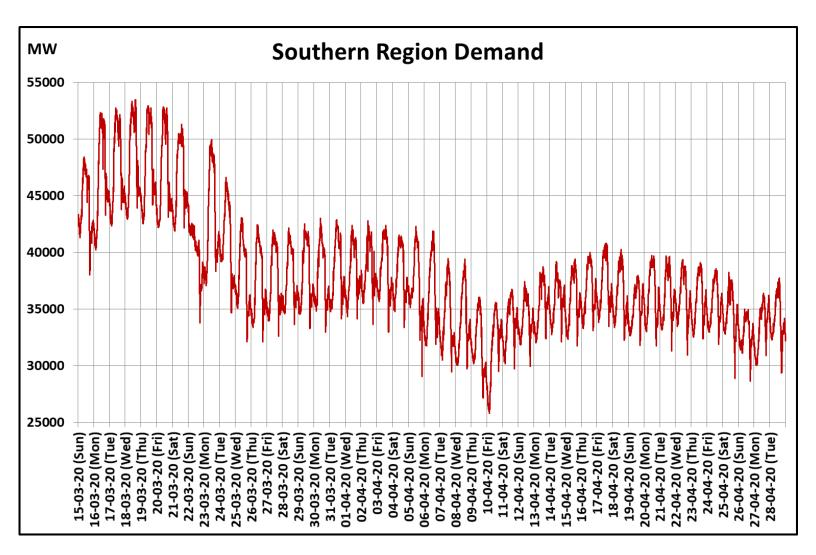


22 March 2020: Janta Curfew

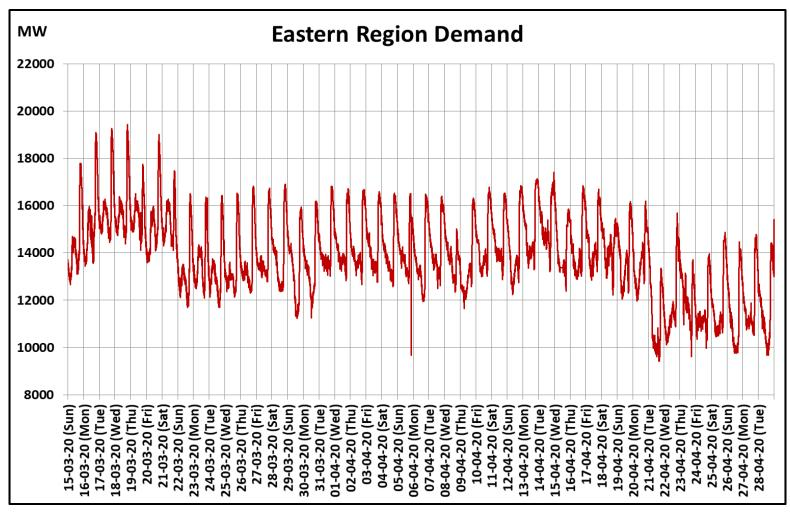
25 March – 14 April 2020: All-India containment measures vide MHA order no. 40-3/2020-DM-I(A)

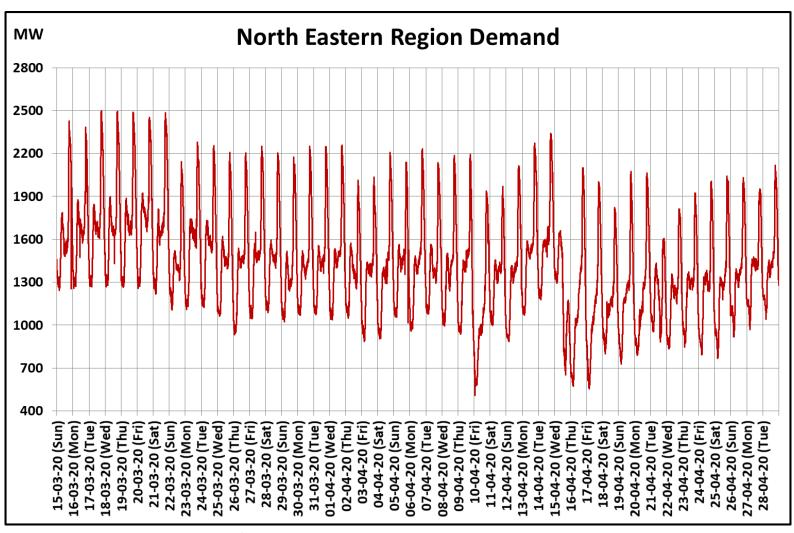
5 April 2020: Lighting switch off event at 21:00 hrs for 9 minutes











22 March 2020: Janta Curfew

25 March – 14 April 2020: All-India containment measures vide MHA order no. 40-3/2020-DM-I(A)

5 April 2020: Lighting switch off event at 21:00 hrs for 9 minutes