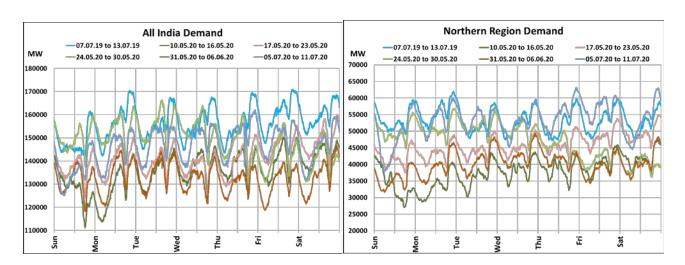
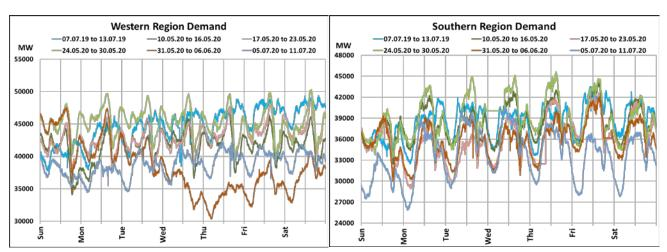
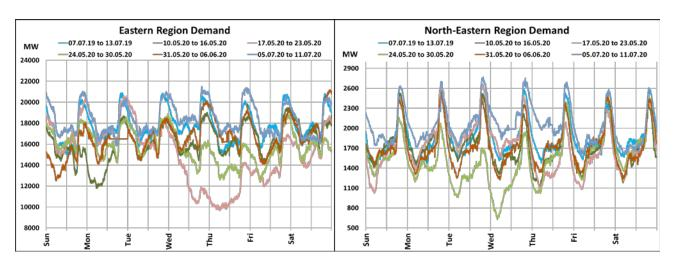
Power System Operation Corporation Limited National Load Despatch Centre, New Delhi



All-India and Region-wise Weekly Demand Patterns during Management of COVID -19







	Energy Consumption (GWh)					
Date	Northern Region	Western Region	Southern Region	Eastern Region	North-Eastern Region	All India
05-Jul-20	1137	937	744	437	49	3304
06-Jul-20	1281	931	809	428	49	3498
07-Jul-20	1278	943	854	437	51	3564
08-Jul-20	1257	967	868	453	51	3596
09-Jul-20	1324	983	837	440	50	3635
10-Jul-20	1378	981	810	436	47	3652
11-Jul-20	1274	990	813	428	45	3550

²² March 2020: Janta Curfew

²⁵ March – 14 April 2020: All-India containment measures vide MHA order no. 40-3/2020-DM-I(A)

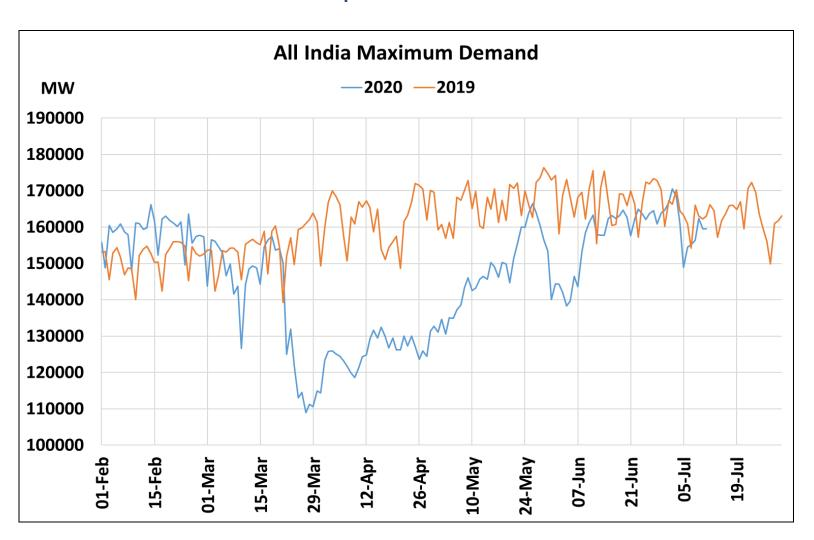
⁵ April 2020: Lighting switch off event at 21:00 hrs for 9 minutes

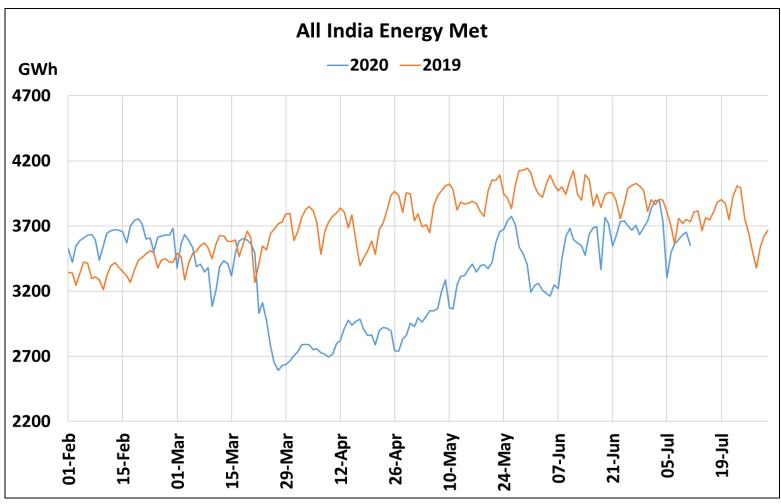
¹⁴ April – 31 May 2020: Extension of all-India containment measures

Power System Operation Corporation Limited National Load Despatch Centre, New Delhi



All-India Maximum Demand and Energy Met during Management of COVID -19 in comparison to 2019





22 March 2020: Janta Curfew

25 March – 14 April 2020: All-India containment measures vide MHA order no. 40-3/2020-DM-I(A) 5 April 2020: Lighting switch off event at 21:00 hrs for 9 minutes

14 April – 31 May 2020: Extension of all-India containment measures