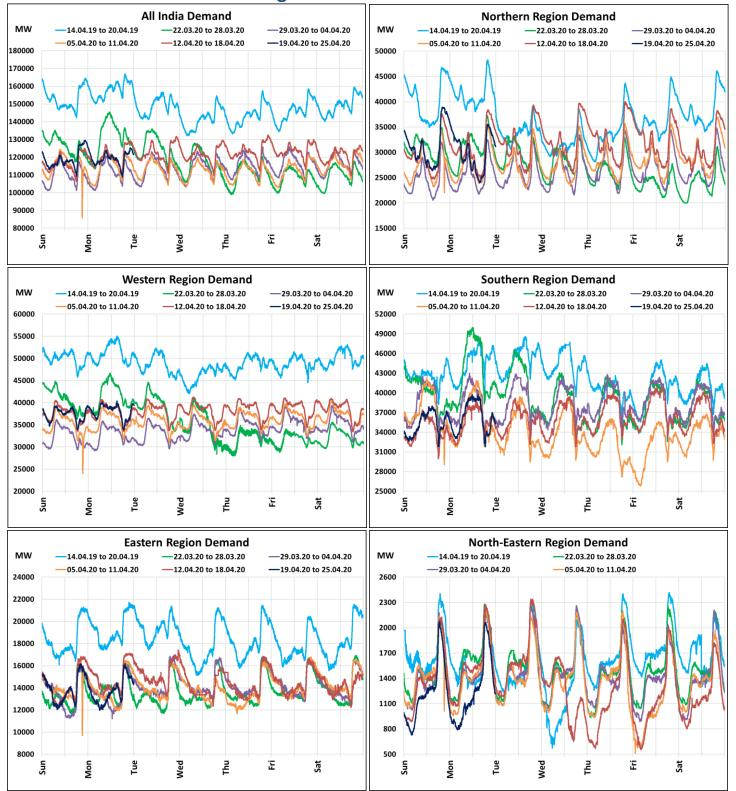


All-India and Region-wise Weekly Demand Patterns during Management of COVID -19



Date	Energy Consumption (GWh)					
	Northern Region	Western Region	Southern Region	Eastern Region	North-Eastern Region	All India
14-Apr-20	776	928	856	379	38	2977
15-Apr-20	777	929	863	340	29	2939
16-Apr-20	786	942	870	342	29	2968
17-Apr-20	776	957	875	348	29	2985
18-Apr-20	743	940	865	333	28	2908
19-Apr-20	757	912	838	325	30	2862
20-Apr-20	728	929	856	321	30	2864

22 March 2020: Janta Curfew

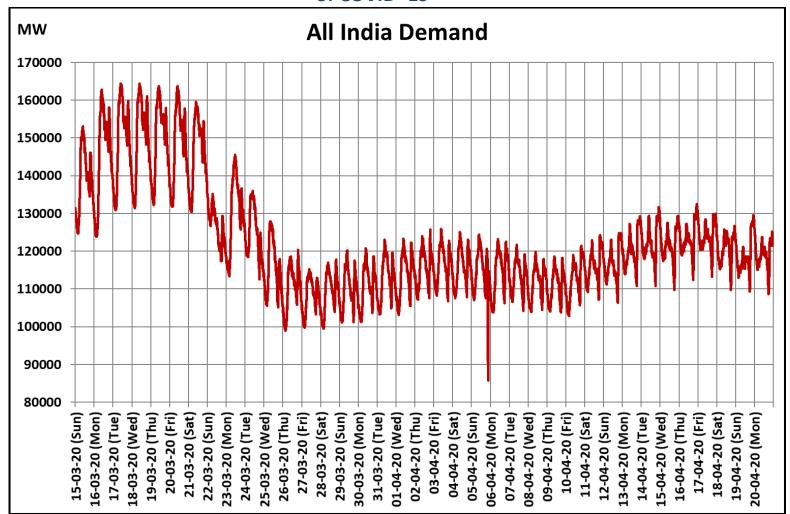
25 March – 14 April 2020: All-India containment measures vide MHA order no. 40-3/2020-DM-I(A)

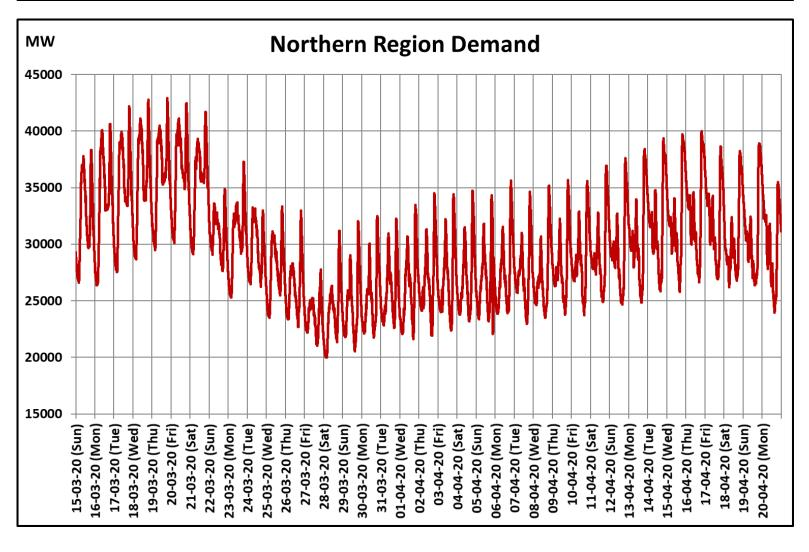
5 April 2020: Lighting switch off event at 21:00 hrs for 9 minutes

14 April – 3 May 2020: Extension of all-India containment measures



All-India and Region-wise Continuous Demand Patterns during Management of COVID -19





22 March 2020: Janta Curfew

25 March – 14 April 2020: All-India containment measures vide MHA order no. 40-3/2020-DM-I(A) 5 April 2020: Lighting switch off event at 21:00 hrs for 9 minutes

14 April – 3 May 2020: Extension of all-India containment measures



