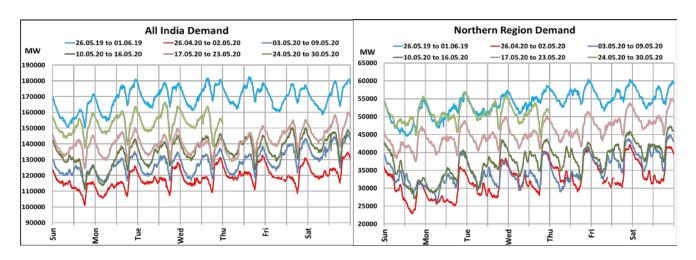
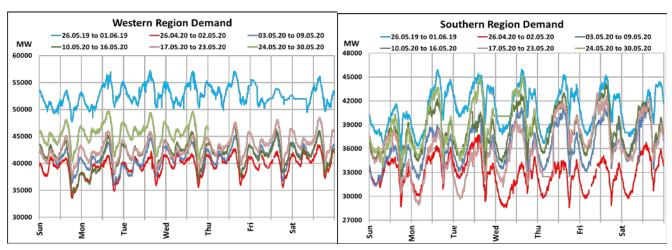
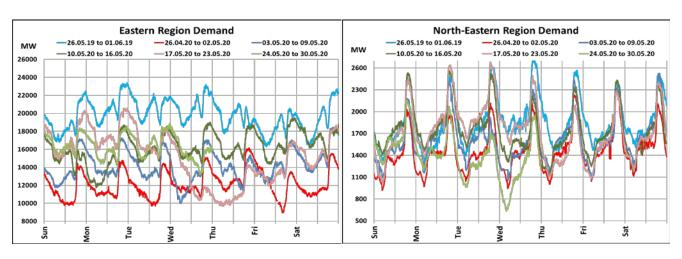


All-India and Region-wise Weekly Demand Patterns during Management of COVID -19







	Energy Consumption (GWh)					
Date	Northern Region	Western Region	Southern Region	Eastern Region	North-Eastern Region	All India
21-May-20	1109	1076	932	269	37	3423
22-May-20	1164	1087	954	325	39	3569
23-May-20	1192	1095	959	369	41	3656
24-May-20	1201	1100	938	396	39	3675
25-May-20	1229	1125	960	390	37	3740
26-May-20	1250	1133	962	401	29	3775
27-May-20	1226	1129	969	351	30	3706

²² March 2020: Janta Curfew

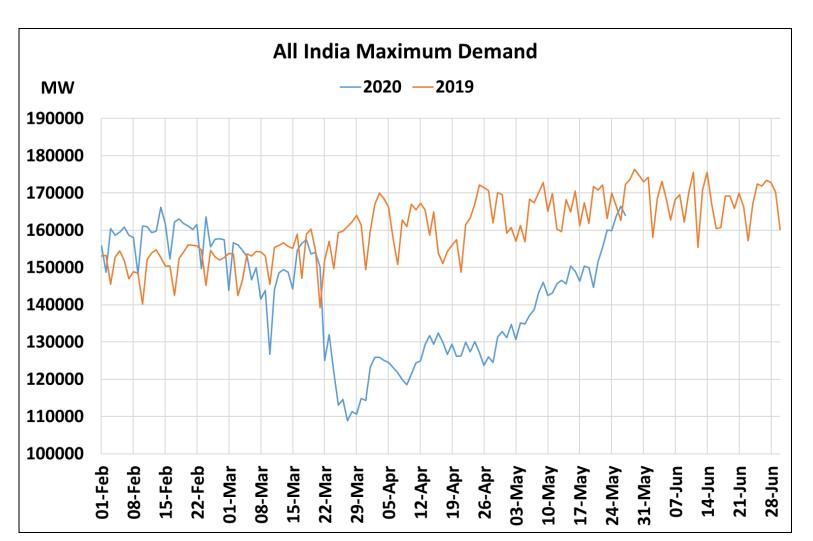
²⁵ March – 14 April 2020: All-India containment measures vide MHA order no. 40-3/2020-DM-I(A)

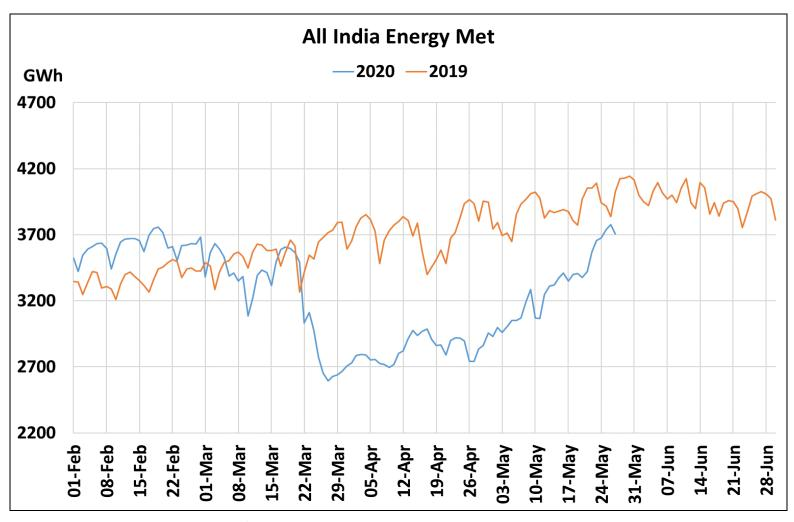
⁵ April 2020: Lighting switch off event at 21:00 hrs for 9 minutes

¹⁴ April – 31 May 2020: Extension of all-India containment measures



All-India Maximum Demand and Energy Met during Management of COVID -19 in comparison to 2019





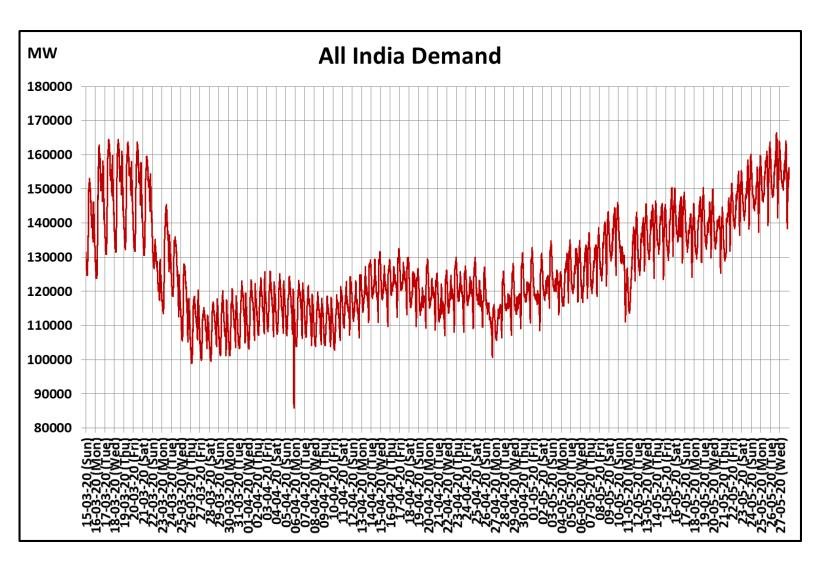
22 March 2020: Janta Curfew

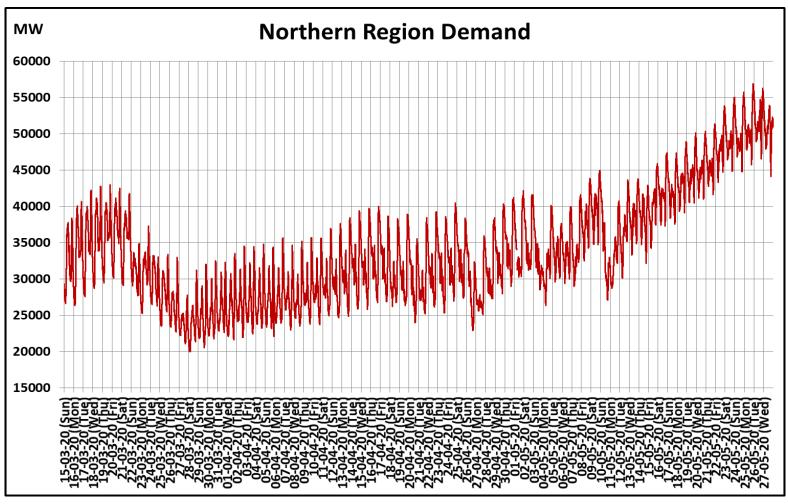
25 March – 14 April 2020: All-India containment measures vide MHA order no. 40-3/2020-DM-I(A) 5 April 2020: Lighting switch off event at 21:00 hrs for 9 minutes

5 April 2020. Lighting switch off event at 21.00 his for 9 himates



All-India and Region-wise Continuous Demand Patterns during Management of COVID -19





22 March 2020: Janta Curfew

25 March – 14 April 2020: All-India containment measures vide MHA order no. 40-3/2020-DM-I(A)

5 April 2020: Lighting switch off event at 21:00 hrs for 9 minutes

14 April – 3 May 2020: Extension of all-India containment measures

